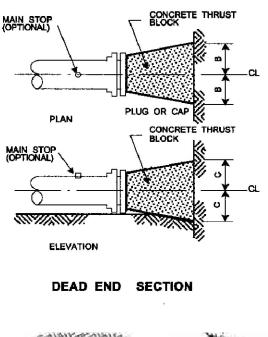
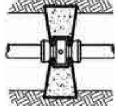
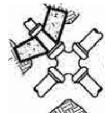


SECTION X - X









REDUCER

MINIMUM DIMENSIONS			
PIPE SIZE (mm)	A (mm)	B (mm)	C (៣៣)
100	150	150	150
150	230	230	200
200	230	300	200
250	300	380	250
300	380	450	300
350	450	550	380

NOTES:

- MAINTAIN CLEARANCE OF 80 mm FROM FACE OF BELL TO CONCRETE THIS BLOCKING DESIGN APPLIES ONLY WHERE 1035 kPg PRESSURE IS NOT EXCEEDED А. В.
- C. ALL DIMENSIONS ARE IN MILLIMETERS UNLESS OTHEREWISE SHOWN D. PROVIDE POLYETHYLENE FILM BETWEEN CONCRETE AND FITTINGS E. CONCRETE STRENGTH SHOULD BE 25 mPa, TYPE HS CEMENT F. REFER TO SPECIFICATIONS



Horizontal Thrust Block Detail